MCHQ185VxA series



185W LED Switching Power Supply (CV+CC) with output voltage and current level adjustment



■Features:

- Universal AC input / Full range (Max. 305VAC)
- Protections: Short circuit / Over current / Over voltage / Over temperature
- Cooling by free air convection
- Built-in active PFC function
- IP65 design for indoor and outdoor appliances
- Compliance to worldwide regulations for lighting
- Output voltage and constant current level adjustable by internal potentiometers













ELECTRICAL SPECIFICATION

MODEL		MCHQ185V12A	MCHQ185V24A	MCHQ185V36A
OUTPUT				
Rated Voltage		12V	24V	36V
Constant Current Region	[2]	7.2 ÷ 12V	14.4 ÷ 24V	21.6 ÷ 36V
Rated Current		14A	7.7A	5.1A
Rated Power		168W	184.8W	185W
No Output Voltage (max.)		15V	30V	44V
Voltage Adjustment Range – Vadj potentiometer		10 ÷ 13.5V	22 ÷ 27V	33 ÷ 40V
Current Adjustment Range – Iadj potentiometer		8.4 ÷ 14A	4.6 ÷ 7.7A	3 ÷ 5.1A
Line Regulation		± 1%		
Load Regulation		± 3%		
Voltage Regulation	[3]	± 3%		
Current Regulation	[3]	± 5%		
Ripple & Noise (max.) [4]		400mV _{P-P}	800mV _{P-P}	800mV _{P-P}
Setup, Rise, Holdup time	[5]	500ms, 30ms, 30ms		
INPUT				
Voltage Range		90 ÷ 305VAC		
Frequency Range		47 ÷ 63Hz		
Power Factor (typ.)		PF > 0.98 / 115VAC; PF > 0.95 / 230VAC at full load		
Efficiency (typ.)		92%	93.5%	94%
AC current (typ.)		2.2A / 115VAC; 1.05A / 230VAC		
Inrush current (max.)		45A / 230VAC(25°C)		

MCHQ185VxA series



185W LED Switching Power Supply (CV+CC) with output voltage and current level adjustment

PROTECTIONS					
Over Current	Range: 110 ÷ 160%				
	Type: constant current limiting to 60% rated voltage next hiccup mode. Recovers automatically after fault condition is removed.				
Short Circuit	Type: hiccup mode. Recovers automatically after fault condition is removed.				
Over Voltage	Max. 18V	Max. 35V	Max. 50V		
	Type: shut down output voltage. Re-power on to recovery.				
Over Temperature	Range: 110°C ± 10°C				
	Type: shut down output voltage. After temperature goes down re-power on to recovery.				
WORKING ENVIRONMENT					
Working Temperature	-40°C ÷ 70°C (refer to Derating Curve)				
Working Humidity	15 ÷ 95% RH non-condensing				
Storage Temperature and Humidity	-40°C ÷ 80°C, 10 ÷ 95% RH non-condensing				
Temperature Coefficient	± 0.05% / °C (-10°C ÷ 45°C)				
Vibration	10 ÷ 500Hz, 2G, 10min / cycle, period 30min. each along X, Y, Z axes				
SAFETY AND EMC REGULATIONS					
Safet Standards	Compliance to EN61347-1, EN61347-2-13				
Withstand Voltage	IN/OUT: 5.3kVDC/1min				
Isolation Resistance	IN/OUT; IN/GND; OUT/GND: 50MΩ/500VDC/25°C/70%				
EMC Emission	Compliance to EN55015				
EMC Immunity	Compliance to EN61547; EN61000-4-2, -3, -4, -5, -6, -8, -11; EN55024				
Harmonic Current	Compliance to EN61000-3-3; EN61000-3-2 class C (≥ 100% load)				
OTHERS					
MTBF	225 000h MIL-HDBK-217F (25°C)				
Dimensions	195 x 73.5 x 38.5mm (L x W x H)				
Weight and Packing	1.0kg; 10pcs./box; box weight and dimensions: 10kg, 24.7 x 23 x 27cm				
EAN	5 902135 118337	5 902135 118351	5 902135 118375		

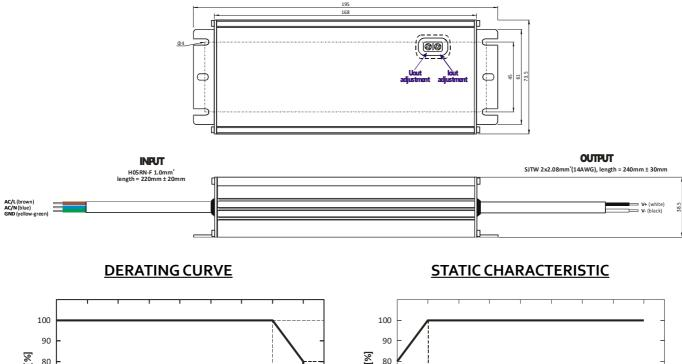
- $1. \textit{ All parameters NOT specially mentioned are measured at 230VAC input, rated load and 25 ^{\circ}\text{C of ambient temperature.} \\$
- 2. Constant current operation region is within announced range. This is the suitable operation region for LED related applications, but please reconfirm special electrical requirements for some specific system design.
- 3. Tolerance incudes set up tolerance, line regulation and load regulation.
- 4. Ripple & noise are measured at 20MHz of bandwidth by using a 12" twisted pair-wire terminated with a $0.1\mu F$ i $47\mu F$ parallel capacitor.
- 5. Setup and rise time is measured from 0 to 90% rated output voltage.
- 6. Power supply is considered as a component that will be operated in combination with final equipment. Since EMC performance will be affected by the complete installation, the final equipment must be re-qualify to comply with EMC Directives.

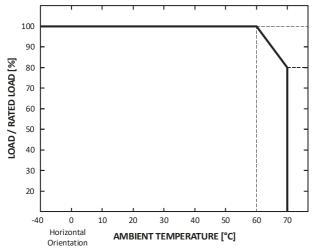
MCHQ185VxA series

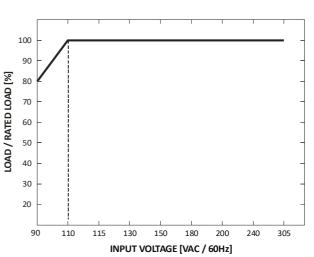




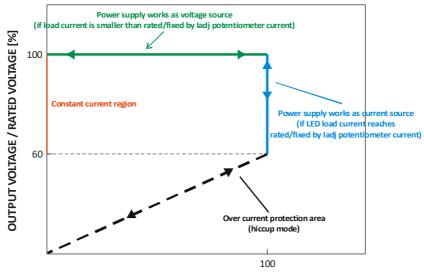
MECHANICAL SPECIFICATION







CONSTANT VOLTAGE + CONSTANT CURRENT MODE OPERATION



OUTPUT CURRENT / RATED CURRENT [%]