





■ Features:

- Universal AC input / Full range (Max. 305VAC)
- Protections: Short circuit / Over current / Over voltage / Over temperature
- Cooling by free air convection
- Built-in active PFC function
- IP65 design for indoor and outdoor appliances
- Compliance to worldwide regulations for lighting
- Built-in 3 in 1 dimming function: 0-10V or PWM or resistance



ELECTRICAL SPECIFICATION

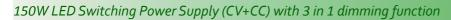
MODEL	MCHQ150V12B	MCHQ150V24B
OUTPUT		
Rated Voltage	12V	24V
Constant Current Region [2]	7.2 ÷ 12V	14.4 ÷ 24V
Rated Current	12.5A	6.3A
Rated Power	150W	151.2W
No Output Voltage (max.)	15V	30V
Line Reglation	± 1%	
Load Reglation	± 1%	
Voltage Tolerance [3]	± 3%	
Current Tolerance [3]	± 5%	
Ripple & Noise (max.) [4]	500mV _{P-P}	600mV _{P-P}
Setup, Rise, Holdup time [5]	500ms, 30ms, 30ms	
INPUT		
Voltage Range	90 ÷ 305VAC	
Frequency Range	47 ÷ 63Hz	
Power Factor (typ.)	PF > 0.98 / 115VAC; PF > 0.95 / 230VAC at full load	
Efficiency (typ.)	91%	93%
AC current (typ.)	2.0A / 115VAC; 0.8A / 230VAC	
Inrush current (max.)	45A / 230VAC(25°C)	



150W LED Switching Power Supply (CV+CC) with 3 in 1 dimming function

PROTECTIONS			
	Range: 110 ÷ 160%		
Over Current	Type: constant current limiting to 60% rated voltage next hiccup mode. Recovers automatically after fault condition is removed.		
Short Circuit	Type: hiccup mode. Recovers automatically after fault condition is removed.		
Over Voltage	Max. 18V	Max. 35V	
	Type: shut down output voltage. Re-power on to recovery.		
Over Temperature	Range: 110°C ± 10°C		
	Type: shut down output voltage. Auto-recovery after temperature goes down.		
WORKING ENVIRONMENT			
Working Temperature	-40°C ÷ 70°C (refer to Derating Curve)		
Working Humidity	15 ÷ 95% RH non-condensing		
Storage Temperature and Humidity	-40°C ÷ 80°C, 10 ÷ 95% RH non-condensing		
Temperature Coefficient	± 0.05% / °C (-10°C ÷ 45°C)		
Vibration	10 ÷ 500Hz, 5G, 10min / cycle, period 30min. each along X, Y, Z axes		
SAFETY AND EMC REGULATIONS			
Safet Standards	Compliance to EN61347-1, EN61347-2-13		
Withstand Voltage	IN/OUT: 5.3kVDC/1min		
Isolation Resistance	IN/OUT; IN/GND; OUT/GND: 50MΩ/500VDC/25°C/70%		
EMC Emission	Compliance to EN55015		
EMC Immunity	Compliance to EN61547; EN61000-4-2, -3, -4, -5, -6, -8, -11; EN55024		
Harmonic Current	Compliance to EN61000-3-3; EN61000-3-2 class C (≥ 100% load)		
OTHERS			
MTBF	225 000h MIL-HDBK-217F (25°C)		
Dimensions	221 x 61.5 x 36.5mm (L x W x H)		
Weight and Packing	0.9kg; 15pcs./box; box weight and dimensions: 13.8kg, 27.5 x 30 x 27cm		

- 1. All parameters NOT specially mentioned are measured at 230VAC input, rated load and 25 °C of ambient temperature.
- 2. Constant current operation region is within announced range. This is the suitable operation region for LED related applications, but please reconfirm special electrical requirements for some specific system design.
- 3. Tolerance incudes set up tolerance, line regulation and load regulation.
- $4. \textit{ Ripple \& noise are measured at 20MHz of bandwidth by using a 12" twisted pair-wire terminated with a 0.1 \mu F i 47 \mu F parallel capacitor.} \\$
- 5. Setup and rise time is measured from 0 to 90% rated output voltage.
- 6. Power supply is considered as a component that will be operated in combination with final equipment. Since EMC performance will be affected by the complete installation, the final equipment must be re-qualify to comply with EMC Directives.



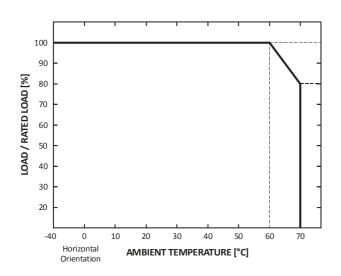


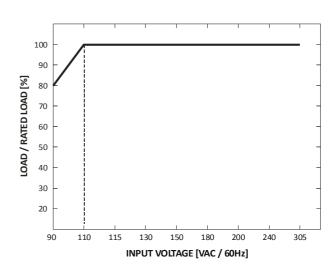
MECHANICAL SPECIFICATION



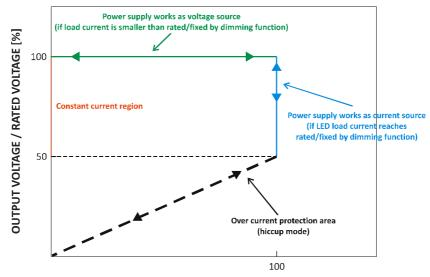
DERATING CURVE

STATIC CHARACTERISTIC

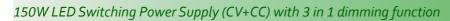




CONSTANT VOLTAGE + CONSTANT CURRENT MODE OPERATION



OUTPUT CURRENT / RATED CURRENT [%]

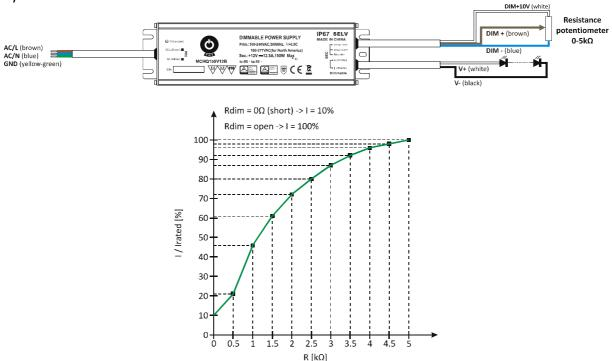




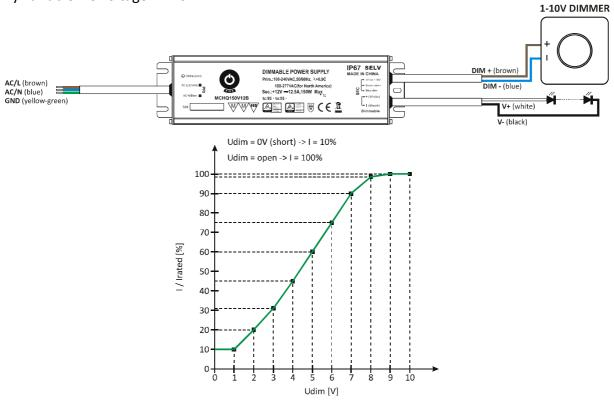
DIMMING OPERATION

For use dimming function connect dimmer to DIM+ and DIM- terminals. Dimming effect is achieved by changing output constant current level in 10%÷100% range. You can use dimming function by one of three ways:

1. By variable resistance $0kΩ \div 5kΩ$:



2. By variable DC voltage 1÷10V.

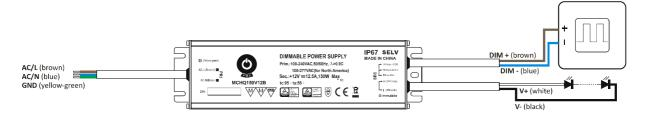


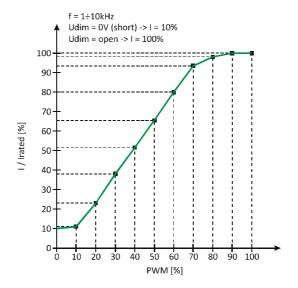


PWM DIMMER

150W LED Switching Power Supply (CV+CC) with 3 in 1 dimming function

3. By variable PWM signal, duty range = $10\% \div 100\%$, f =1kHz $\div 10$ kHz, U = 10V.





Compatible dimmers

- OSRAM DIM MCU
- BERKER 2891 10
- Other 1-10V dimmers